

PRETORIA

Reach in the Pretoria area



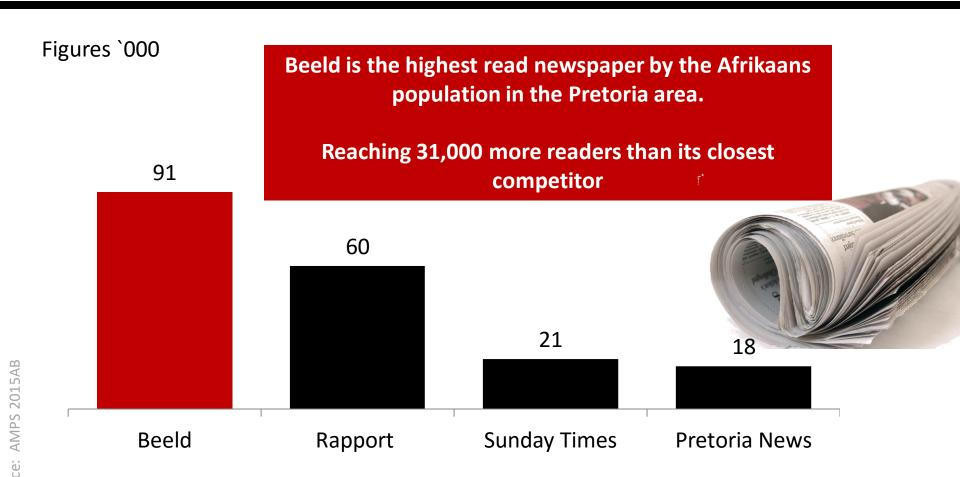
There are 2,3 million adult residents in Beeld's Metro-Noord distribution area

424,000 are Afrikaans speaking



Metro-Noord Beeld reaches 104,000 readers 88% of Beeld Readers in Pretoria are Afrikaans

Top 5 read daily newspapers by Afrikaans population in the Pretoria



Demographic profile of Beeld readers in Pretoria



Gender

Male 47,000 46%

Female 57,000 55%

Age

15-24 16,000 16% 25-34 16,000 18% 35-49 32,000 34% 50+ 40,000 36%

Average age: 46

Race

White 97,000 93% Black 4,000 3% Coloured 3,000 3%

Status

Married 70,000 68% Single 24,000 23%

Widowed/ Divorced 10,000 9%

Area

Urban 98,000 94% Rural 6,000 6%



Education

 Less than Matric
 18,000
 17%

 Matric
 35,000
 33%

 Tertiary
 51,000
 49%

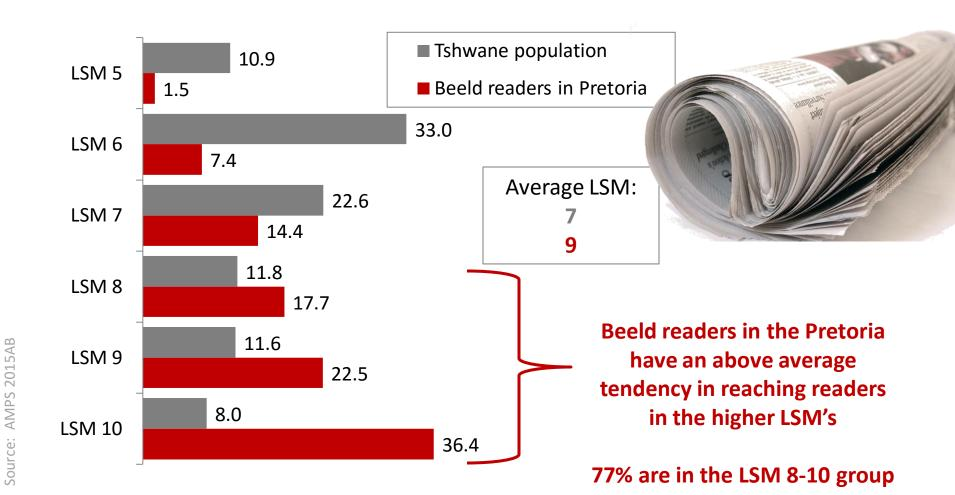
Work status

Working 41,000 39% Housewife 19,000 18% Retired 22,000 21% Student 11.000 11% **Looking for working** 11,000 11% **Self Employed** 18.000 17%

Source: AMPS 2015AB

Living Standards Measured





Household income



Beeld reaches 47,000 households in Pretoria



Beeld readers in the Pretoria have an above 43 average tendency to fall in the higher income bracket 28 % 25 22 21 18 15 11 10 8 Up to R4,999 HH R5,000 - R7,999 HH R8,000 - R10,999 R11,000 - R19,999 R20,000+ HH HH HHTshwane Households ■ Beeld households in Pretoria

Average household income

Beeld Pretoria readers - R 20,676 Total Pretoria Population – R 13,233

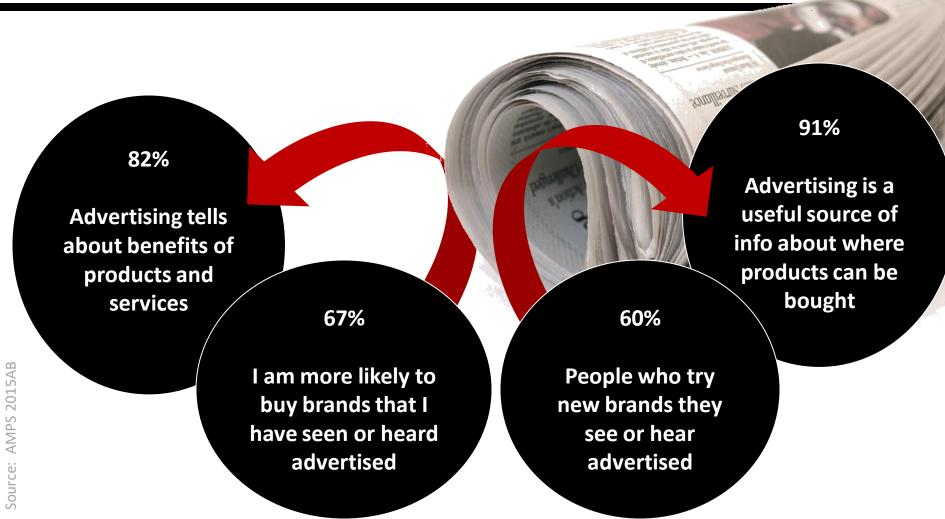


Beeld Pretoria readers have R 7,443 more spending power than the average

Household weights

Readers in the Pretoria appreciate and respond to advertising







Thanking you for your time